Irish Aviation Authority	Údarás Eitlíochta	UAS ADVISORY		
The Times Building	na hÉireann	MEMC	RANDUM (UAM)	
11-12 D'Olier Street	Foirgneamh na hAmanna			
Dublin 2, Ireland	11-12 Sráid D'Olier	NO.	UAM 018	
www.iaa.ie	Baile Átha Cliath 2, Éire	ISSUE	1	
		DATE	11.04.2025	
Safety Regulation Rannán na Rialachán				
Division	Sábháilteachta			

Guidance on proctored assessment of remote pilots

1. Change Record

Date	Issue	Revision Description
11.04.2025	1	Initial publication.

2. References

- Regulation (EU) 2019/947, on the rules and procedures for the operation of unmanned aircraft (also referred to as Implementing Regulation).¹
- Irish Aviation Authority Act, 1993.²
- S.I. No. 24 of 2023, Irish Aviation Authority UAS (Drones) Order³
- Regulation (EU) 2016/679 on the protection of natural persons with regard to the processing of personal data and on the free movement of such data (also referred to as GDPR – General Data Protection Regulation)

¹ <u>https://eur-lex.europa.eu/legal-content/EN/TXT/PDF/?uri=CELEX:32019R0947&from=EN</u>

² https://www.irishstatutebook.ie/eli/1993/act/29/enacted/en/html

³ https://www.irishstatutebook.ie/eli/2023/si/24/made/en/print

3. Contents

1.	Char	nge Record	1
2.	Refe	erences	1
3.	Purp	oose	3
4.	Defi	nitions	3
5.	Proc	ctored assessment	4
5	.1.	Application in MySRS	4
5	.2.	Registration in proctoring system (Constructor)	7
5	.3.	Starting assessment	10
6.	Exan	ninees Responsibility	16
7.	Seco	ond attempt	17
8.	Succ	cessful attempt	18
9.	New	<i>v</i> application	18

4. Purpose

The purpose of this guidance document is to outline the process of applying for and conducting proctored theoretical assessment for remote pilots via MySRS.

NOTE: Please be aware that proctored theoretical assessments, for Open A2 and STS, described herein, will be conducted by the IAA from 1st April 2025. Until 30th June 2025 those who signed up to theoretical training and assessment at any of the <u>Recognised Training Entities</u> may complete the assessment provided by these entities².

From 1st July 2025, theoretical assessment for Open A2 subcategory and STS may only be conducted through the IAA in the manner described below.

Theoretical training, if required, may still be provided by Recognised Training Entities.

5. Definitions

For the purposes of this guidance document and for the definitions not detailed herein, the relevant definitions of Regulation (EU) 2019/947, Irish Aviation Authority Act, 1993 and S.I. No. 24 of 2023 apply.

Ex Post Facto Invigilation: human supervision of the video recording of the proctored session. This includes the recordings made during the steps shown in section 5.3.

Examinee: the student remote pilot requesting enrolment to proctored theoretical assessment(s) of remote pilots.

6. Proctored assessment

The proctored assessment applies to theoretical assessment in Open A2 Subcategory and Standard Scenarios (STS).

In Open A2 category, there are 30 multiple choice questions. The name of this exam is **Open A2 Subcategory** in the proctoring system.

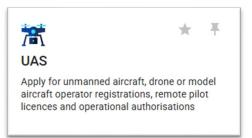
In STS – if the applicant has no certificate of remote pilot competency (i.e. not passed Open A2 Subcategory theoretical assessment previously) – there are 40 multiple choice questions. The name of this exam is **STS** in the proctoring system.

In STS – if the applicant has certificate of remote pilot competency (i.e. passed Open A2 Subcategory theoretical assessment previously) – there are 30 multiple choice questions. The name of this exam is **STS with A2** in the proctoring system.

The examinee shall achieve at least 75 % of the overall marks in all categories. The topics of the questions may be found in the Implementing Regulation.

6.1. Application in MySRS

Step 1. The examinee shall log in to their MySRS account. Click on the UAS icon on the landing page. (see below).



Step 2. After clicking to select the UAS site, choose "Unmanned Aircraft Systems – Remote Pilot Certificate (A2/STS)" by clicking 'Start Application'.

Jnmanned Aircraft System - Remote Pilot Certificate (A2/STS) o obtain a remote pilot competency certificate you must have a valid Proof of Online Training Certificate and complete idditional theoretical and practical training.
Start Application

Step 3. If the examinee obtained proof of online training (A1/A3 exam) in other EU member states, they must complete the form below, otherwise proceed to step 4.

Country *			-
Proof of Online Training Number			
Date of Online Training		Expiry of Online Training	Ē
Please upload your current Proof of Online Training*			
Drag and Drop Allowed file typ	or Brows	e Files JPEG, PNG, PDF) (100 MB file size)	

Step 4. The examinee shall choose which assessment(s) they wish to enrol. Select the relevant certificates, then tick the box beside the declaration. After that, click on the "Submit application for review" button.

(icate(s) that you wish to apply for.
Open Subcategory A2	Specific Category STS
	category A2 and Specific Category (STS) as remote pilot
You must ha	ve successfully completed 'Proof of Online Training'. Additional theoretical training may be needed and practical training
	nducted. For more information on training requirements and opportunities, please visit IAA's website
	nducted. For more information on training requirements and opportunities, please visit IAA's website.
should be co	nducted. For more information on training requirements and opportunities, please visit <u>IAA's website</u> ,

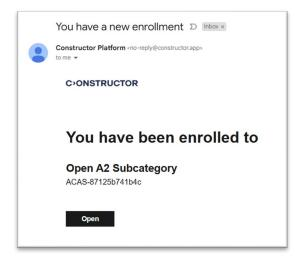
On the screen below, you can see the most important information required by GDPR. By clicking on "Submit application for review" the student remote pilot accepts that their personal data may be processed during proctoring. Any GDPR related queries may be sent to <u>drones@iaa.ie</u>.

VLAS - Remote Pilot Competency town interesting to address the heads	
Six Kurder Den of Dots Enal 500	Hegdlul Tgis With Channels y Gays Schemary AL - Ald Stemmer and your Schemary AL - This Schemar and your a round array sprant part prior adult to general net ar your USS. - This Schemar AL - This Sch
Control and your and you want the second secon	No. Not. Spray core uncertained process Montexist and a contrast of the streams
Proof of Online Training (A1/A3 Training Certificate) You multive with Poor of Online Training before consulty with the application. Prove which we existing conferent before tryes can later the <u>U.C. Solice Tensons</u> provided by the U.G.	
Proof of Soline Taxing Nandae	Operations in the specific regiments are not present of approximate presenting in higher shids and for which is showing in all known in the specific regiments in an advantation of the specific regiments are advantation are approximate and showing in a specific regiment and specific regiments are advantation are approximate and showing in a specific regiment and showing in a specific regiment and specific regiments are advantation are approximate and specific regiments are advantationare a
bar Jose Turos,	Theorem assessment Theorem assessment is protocol and invocide. The processing spaties associated as protocol and invocide. The processing spaties associated as of the order decision on enable of the assessment is readed by human or post facts modified and in profession distantial by presented of UA.
Plans glad yez szen Plad d Oder Training	 Reveal data below monkstra (in the maximum wate) for kin mutuality of the maximum wate of personal of personal of personal of the maximum wate (in the maximum wate) for the maximum value of the maximum valu
See for the set	 Instructure as stands 1 to - constinue and your are allowed on and for the emotioning as ease of 1 of and regardly instruction as a standard on a standard of the emotion of
	Constraints of the constrai

6.2. Registration in proctoring system (Constructor)

By clicking on "Submit application for review", the UAS Division of the IAA will set up the examinee in the proctoring system (Constructor). Following that, Constructor will send the examinee an email confirming the enrolment. (See below) Please note that you should register and do the first attempt within six months after receiving the email on your enrolment.

Step 1. The examinee shall click "Open". And follow the prompts on screen. (Please note that the test name might change according to the exam you applied for.



Step 2. Click "Create an account".

G Sign in with Google	
📑 Sign in with Microsoft	
or sign in with email	
Email address	
Password	O
Keep me signed in	

Step 3. Click "Get started for free" in the second option, "Assess (with Proctor)".

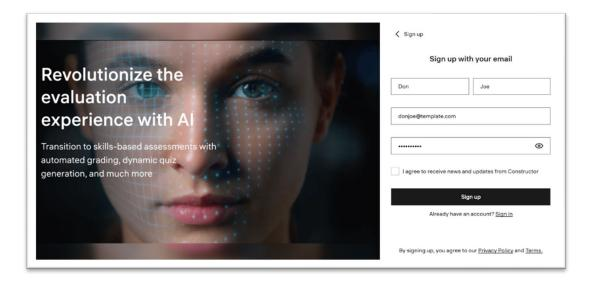
	Research Accelerate and simplify your computational research with the power of Al- Integrated and -b- and solution to explore, create and share knowledge
	Get started for free
	Assess (with Proctor)
	Empower and secure your examination experience with the most flexible A driven proctoring and assessment solution
i Ben (in (α) (α))	Get started for free
CREATE CALL &	Avatar
ration and the state of the sta	lifestyle, or custom avatars

Step 4. Click "Sign up with email".

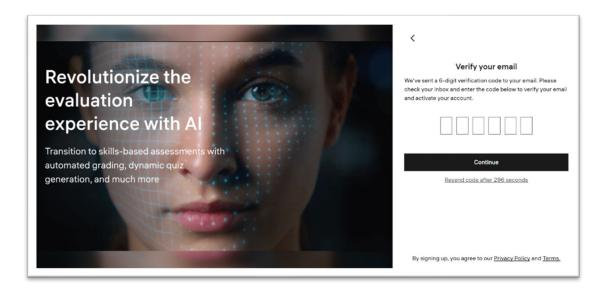
all seems		Welcome to Assess
Revolutionize the	1 dian	G Continue with Google
evaluation	a second	Continue with Microsoft
experience with Al		Sign up with email
Transition to skills-based assessments automated grading, dynamic quiz generation, and much more	with	Already have an account? <u>Sign in</u>

Step 5. Fill out the sign up form. Use the same email address that is registered in MySRS. The password shall contain:

- at least 8 characters;
- at least one upper case and one lower case; and
- at least one number.



Step 6. Please enter the code sent to the email and click on "Continue".



6.3. Starting assessment

Step 1. After successful registration, the examinee may enter the landing page with the examinees' enrolled quizzes. Click on "Not Started".

≡	C-ONSTRUCTOR		
•			
ē	My quizzes		
		• Result: 0%	
	Not Started	Completed: Jan 10, 2025	Not Started
		Open A2 Subcategory	STS

Step 2. Click "Start".

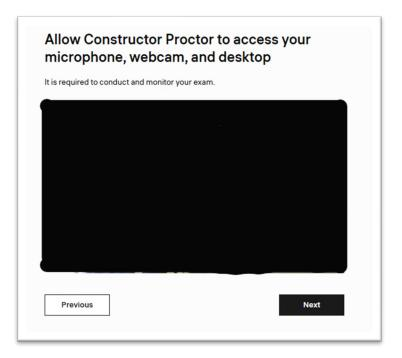
CONSTRUCTOR	My quizzes / STS				
		STS			
		Start	đ		

Step 3. Read and accept the user agreements.

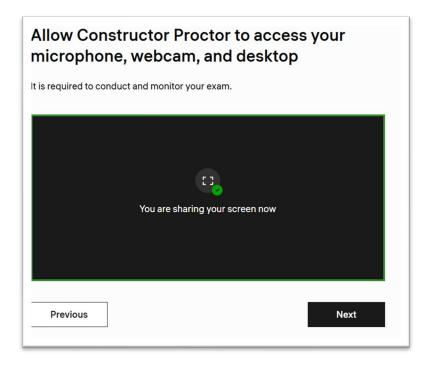
E	Before the exam
	efore the exam, you need to prepare for and accept a user agreement. Preparation loes not count as exam time and will take approximately 5 minutes.
	I have read and agree to the Proctoring System User Agreement and the Terms of Use
2	I accept the personal data processing agreement
	Continue

Step 4. The examinee shall allow Constructor to access their microphone, webcam and desktop by clicking "Next". After this the examinees' desktop will be shared and recorded. This may take a few seconds.

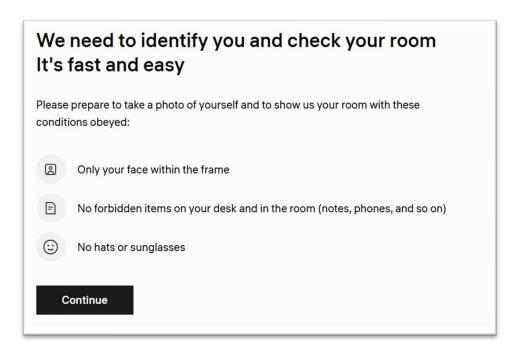
Please note: only one-screen-mode is allowed during the assessment; multiple or duplicate screen mode is not permitted.



Step 5. When "You are sharing your screen now" appears the on screen, click on "Next".



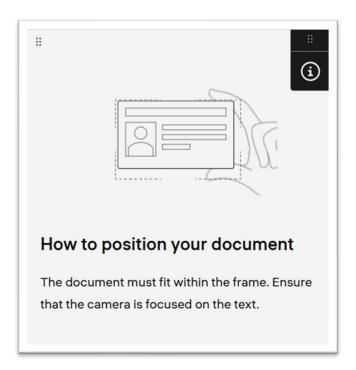
Step 6. Follow the prompts on screen to verify your identity. When this step is successfully completed, click on "Continue".



Step 7. After clicking "Continue" a valid ID card (EU ID card or EU driving licence or passport) must be presented by the examinee. This shall be recorded by Constructor for the purposes of identifying the examinee.

Page 12 of 18

The examinee shall follow the instructions below and then click on the camera icon to take a photograph of the valid ID.



Step 8. After the photograph is taken, the examinee shall turn their camera 360 degrees to show that they are alone in the room where the assessment will take place. When showing the room, please ensure the laptop camera is facing away from you and towards the room and follow the instructions on screen (see below).



By clicking "Next", the recording will start.

Please note, the recording will be inspected by an IAA Inspector from the UAS Division, following the assessment (ex post facto invigilation), if the recording shows any infringements, the examinee will fail and receive a 0% result.

Step 9. By clicking "Continue" the examinee accepts the rules of the examination (listed below) and the proctored assessment will commence.

වා) Talking	5	Using books or reference materials
E Using Excel	E	Writing on paper
Browsing websites	<u>ن</u>	Leaving the room
+ Using a calculator	P	Using messengers
 Looking away from the screen 	Å.	Assistance from others
By clicking continue you agree to the ru	es.	

Please note, results will not be available unless the ex post facto invigilation has been conducted, and the test is graded by a UAS Inspector.

7. Examinees Responsibility

- 1. Follow the instructions of Constructor.
- 2. Have a laptop or computer with a microphone and (rotatable) webcam.
- 3. Do not use multi-screen mode.
- 4. Do not breach the rules of the assessment.
- 5. Do not take screenshots or photos during the assessment.
- 6. Show a valid document for identity check (EU ID card, EU driving licence or passport).
- 7. Note that any infringement may result in failure and direction under S.I. 24 of 2023.
- 8. You have a maximum of two attempts.
- 9. Should you experience any technical difficulties, please send an email to <u>drones@iaa.ie</u> describing your problem. Please allow us two working days to reply.

8. Second attempt

After the first attempt, please allow IAA two working days to check the proctored session. First you will see "Grading in progress" and if the grading was finished, you will see the result and the percentage. (See the examples below.)

• Result: 0%	• Grading in progress
Completed: Jan 10, 2025	Submitted: Jan 28, 2025
Open A2 Subcategory	STS

As known, at least 75% must be achieved. Below that result, the assessment would not be deemed successful. As the grading includes the review and assessment of the notifications sent by the proctoring system (ex post facto invigilation) please allow us up to two working days to conclude the grading.

In case if the result is less than 75%, you should send an email to <u>drones@iaa.ie</u> within 30 days, in which you indicate when and on what exam you failed. Once it is checked that you attempted the assessment only once, you will be enrolled to a new exam within 7 working days. In case of the retake, you will have to follow the steps in Section 5.3 of the present Advisory Memorandum. The new assessment's name will consist of the name (e.g. STS), date and of "re-sit".

Please note that the availability of the re-sit will be limited to period of 7 working days, and the date in the exam's name will refer to the opening date of this period. If the second assessment is not successful or not completed, you will have to pay the price of the relevant certificate. Please allow us up to two working days to conclude the grading of the second attempt.

9. Successful attempt

In case if any of the two attempts were successful and once the grading is concluded, examinee will receive notification in MySRS and the practical assessment may follow – if applicable – and after which the appropriate certificate may be issued. The introduction of centralised proctoring does not change this part of the process.

10. New application

To apply for a new assessment, you should follow the steps of Section 5.1 and 5.3 accordingly. The new assessment will be named similarly to the assessment in section 7, but without "re-sit". Otherwise, Sections 5 to 7 should apply accordingly.