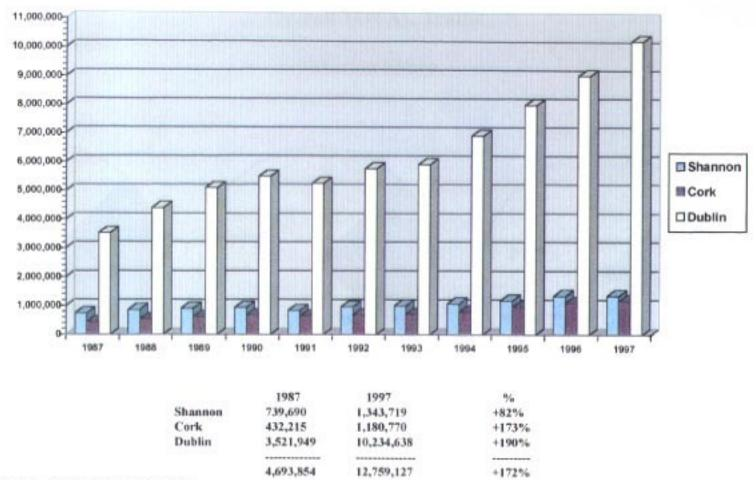
Representation to the Commission for Aviation Regulation

Presented by Tadhg B. Kearney

Chamber of Commerce Limerick 17th July 2001

Total TERMINAL Traffic



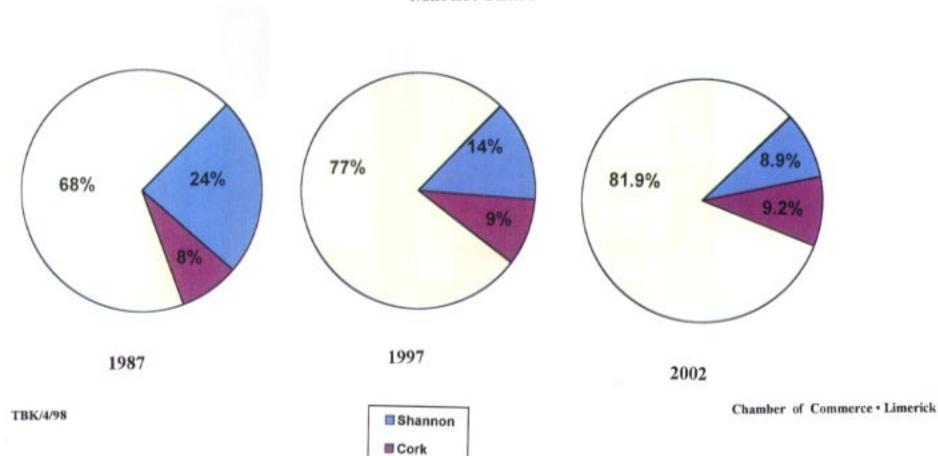
(Source: Aer Rianta Annual Reports)

TBK/4/98

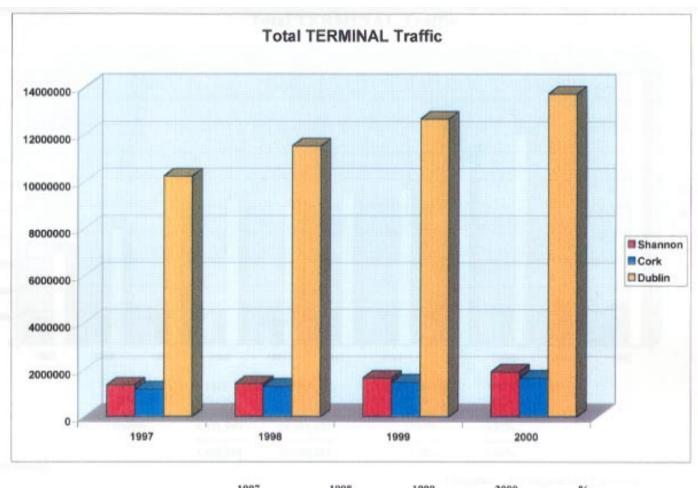
Chamber of Commerce • Limerick

Overall TOTAL Traffic

Market Share



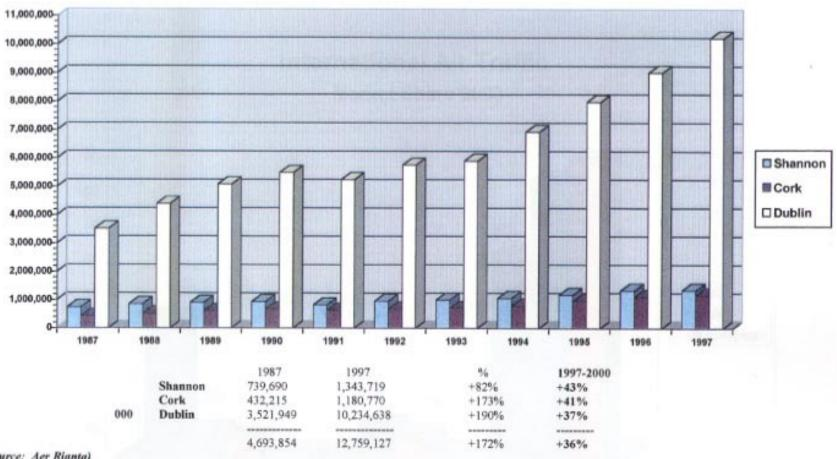
Dublin



	1997	1998	1999	2000	%
Shannon	1343917	1404576	1645535	1915848	+43%
Cork	1180770	1300091	1481939	1662590	+41%
Dublin	10234638	11517548	12657047	13727863	+37%
	**********	**********	***************************************	************	*******
Total	12,759,127	14,222,215	15,784,522	17,303,299	+36%
Total		14,222,215	15,784,522		

(Source: Aer Rianta) TBK/7/01 Chamber of Commerce · Limerick

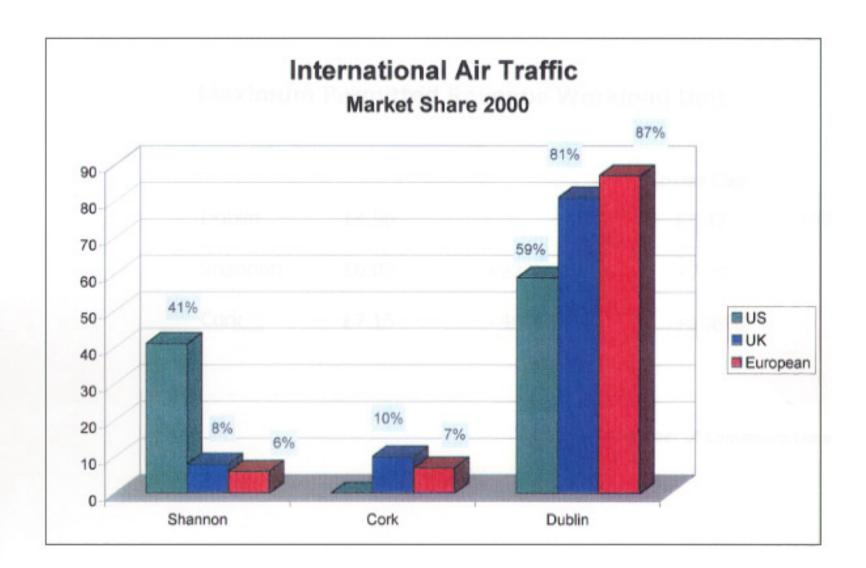
Total TERMINAL Traffic



(Source: Aer Rianta)

TBK/4/98

Chamber of Commerce • Limerick



Maximum Permitted Revenue Workload Unit

			Lower Cap
Dublin	£4.96		£3.47
Shannon	£6.05	+22%	+74%
Cork	£7.15	+44%	+106%

Chamber of Commerce Limerick